reviewed 5/4/18 amn


reviewed

Worklist: 2359

LAB CASE	<u>ITEM</u>	TASK ID	DESCRIPTION
M2018-1364	5	114446	AM 27 Blood THC Quant by LC-QQQ
M2018-1416	1	114447	AM 27 Blood THC Quant by LC-QQQ
M2018-1659	3	114448	AM 27 Blood THC Quant by LC-QQQ
P2018-0856	1	114449	AM 27 Blood THC Quant by LC-QQQ
P2018-0889	1	114450	AM 27 Blood THC Quant by LC-QQQ
P2018-0957	1	114451	AM 27 Blood THC Quant by LC-QQQ




15 4/30/2018



Worklist: 2360

LAB CASE	ITEM	TASK ID	DESCRIPTION
M2018-1507	1	114455	AM 27 Blood THC Quant by LC-QQQ
M2018-1693	2	114454	AM 27 Blood THC Quant by LC-QQQ
P2018-0772	1	114453	AM 27 Blood THC Quant by LC-QQQ
P2018-1025	1	114452	AM 27 Blood THC Quant by LC-QQQ
P2018-1030	1	114445	AM 27 Blood THC Quant by LC-QQQ
P2018-1031	1	114444	AM 27 Blood THC Quant by LC-QQQ
P2018-1032	1	114443	AM 27 Blood THC Quant by LC-QQQ
P2018-1041	1	114442	AM 27 Blood THC Quant by LC-QQQ
P2018-1056	1	114441	AM 27 Blood THC Quant by LC-QQQ
P2018-1097	1	114440	AM 27 Blood THC Quant by LC-QQQ
P2018-1102	1	114439	AM 27 Blood THC Quant by LC-QQQ
P2018-1108	1	114438	AM 27 Blood THC Quant by LC-QQQ



Worklists: 2359 and 2360

Quantitation of THC and Metabolites in Blood by LC-MS/MS

Extraction Date: 04/30/18 Analyst: Sarah Pickle and Tamara Salazar

Plate lot#: 0515037 Plate Expiration: 09/28/18

Mobile phase A: 0.1% Formic Acid in LCMS Water Mobile phase B: 0.1% Formic acid in Acetonitrile

MTBE LCMS Methanol Hexane

Blank Blood Lot: 361331-2 Column: UCT Selectra DA 100 x 2.1mm 3um

LCMS-QQQ ID: 59740

Pre-Analytic:

- ☑ 1. Check levels of mobile phases and needle wash refill as needed. Ensure waste is not full.
- ☑ 2. Ensure correct column is installed and begin mobile phase flow allow to equilibrate ~ 30 minutes.

Analytic:

- ☑ 1. Remove standards, plate, controls, and samples from cold storage. Allow to reach room temperature.
- Σ 2. Pipette 1000μL blood (calibrated pipette) Pipette ID: #3382167 in wells of analytical (standards) plate.
- ☑ 3. Place on shaking incubator at ambient temp., 900rpm for 15 minutes. Shaker ID: 067105
- □ 4. Pipette 500μL 0.1% formic acid in water in wells of analytical plate.
- ∑ 5. Place on shaking incubator at ambient temp., 900rpm for 15 minutes.

- ⊠ 8. Wait 5 minutes.
- □ 9. Add 2.25mL MTBE. (Add in 3 increments of 750uL)
- ⊠ 10. Wait 5 minutes.
- ☑ 11. Apply positive pressure for approx. 15 seconds. (10-15 PSI- Selector to the left).
- ≥ 12. Add 2.25mL Hexane. (Add in 3 increments of 750uL)
- ☑ 13. Wait 5 minutes.
- △ 14. Apply positive pressure for approx. 15 seconds. (10-15 PSI- Selector to the left).

Post-Analytic

□ 1. Create batch and process data.

Worklist path: 043018 TS SP THC Quant Batch Name: 043018THCQ wklst 2360 SP

- \boxtimes 2. Make any necessary integration changes, r^2 values ≥ 0.98 for each analyte.
- △ 3. Did all QCs pass for each analyte? Y / N Enter QCs into control charting?
- ☑ 4. Central File Packet to include: LIMS Worklist, Method Checklist, Calibration and Control Reports

COMMENTS:

Curve Range Limited: THC-COOH: 5-250

TSP

Analysis was performed with Sarah Pickle ac as the primary analyst. Tamara Substair with and approved of all methods performed...







AM #27 Quantitative Analysis of THC and Metabolites in Blood by LCMS-QQQ

Analyst: Sarah Pickle and Tamora Salazor - TS

Extraction Date: 4/30/18

Worklist Number: 2360 and 2359 - To

Reagent	Lot Number	Expiration Date	Date in Service	Date Out of Service	Initials
ToxBox THC/THC Metabolite Plate	0515037	09/28/18			_
Negative Blood	361331-2		12/27/17		
Methanol External Control Solution	WS020718	02/07/19	02/07/18		
Blood External Control Solution	020718	02/07/19	02/07/18		
Methyl Tert-Butyl Ether (MTBE) 99.9%	A0375555		6/26/17		
Hexanes (ACS)	101642		10/26/17		
Methanol (LCMS Grade)	177145		4/11/18		
0.1% Formic Acid in Water (Mobile Phase A)	166541		6/26/17		
0.1% Formic Acid in Acetonitrile (Mobile Phase B)	176190		2/6/18		
Needle Rinse75% LCMS MeOH in LCMS Water	042418		04/24/18		

Methanol External Control Solution (Lot: WS020718)

10 ul of Imagini, THC, 100 ul of 100 ug ml, THC-OH, C-THC in 9790 ul McOH

Component	Source	Source Lot \ Number	Expiration Date		
Methanol (LCMS)	Fisher	172516			
THC	Cerilliant	FE04231406	04/30/2019		
C-THC	Cayman	0497429	02/08/2019		
THC-OH	Cerilliant	FE01121503	01/31/2020		
Prepared:	02/07/18				
Prepared By:	Tamara Salazar				
Expires:	02/07/19				

Blood External Control Solution (Lot: 020718)

100 ul of methanol external control solution was added to 9900 ul of blood.

Too at the member externes common southern was added to 2200 at the product						
Component	Source	Source Lot Number				
Negative Blood	Hemostat	361331-2				
Methanol External Control Solution		WS020718				
Prepared:	02/07/18					
Prepared by:	Tamara Salazar					
Expires:	02/07/19					



AM #27: Quantitative Analysis of THC and Metabolites in Blood by LCMS-QQQ



Needle Rinse (75% LCMS MeOH in LCMS Water) (Lot: 042418)

Component	Source	Source Lot Number
MeOH (LCMS Grade)	Fisher	177145
Water (LCMS Grade)	Fisher	177528
Prepared:	04/24/18	
Prepared By:	Tamara Salazar	



Batch Data Path C:\MassHunter\Data\2018\THC Quant\043018 TS SP THC Quant\QuantResults\043018 THCQ wkl

Analysis Time 5/1/2018 7:53 AM Analyst Name **ISPUser Report Time** 5/1/2018 1:40 PM Reporter Name ISPUser Last Calib Update 5/1/2018 7:53 AM **Batch State** Processed

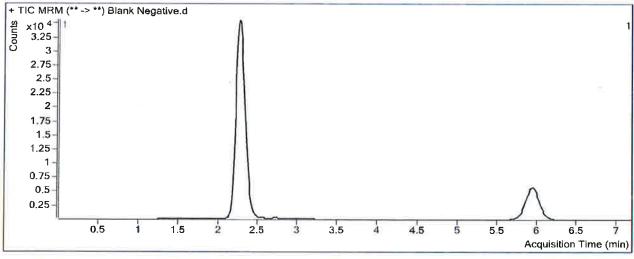
Analysis Info

Acq Time 2018-04-30 14:36 **Data File** Blank Negative.d Sample Type Sample Sample Name Blank Negative

Dilution 1 **Acq Method** THC Quant 051517 workingmm.m **Position** Vial 2 Sample Info Inj Vol -1

Comment

Sample Chromatogram



Samples Report Cannabinoids1_009_Blank Negative.xlsx





Batch Data Path C:\MassHunter\Data\2018\THC Quant\043018 TS SP THC Quant\QuantResults\043018 THCQ wklst 2360 SP.ba

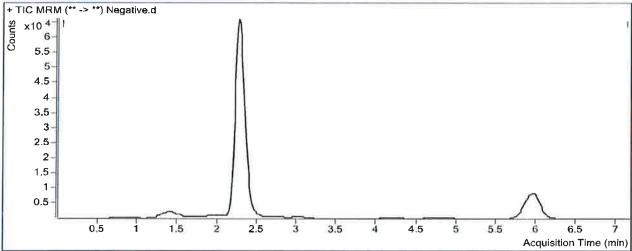
Analysis Time5/1/2018 7:53 AMAnalyst NameISPUserReport Time5/1/2018 1:40 PMReporter NameISPUserLast Calib Update5/1/2018 7:53 AMBatch StateProcessed

Analysis Info

Acq Time2018-04-30 14:48Data FileNegative.dSample TypeSampleSample NameNegativeDilution1Acq MethodTHC Quant 051517 workingmm.mPositionP1-H5Sample Info

Inj Vol -1 Comment Hemostat 361331-2

Sample Chromatogram



Results						
Compound	ISTD Compound	RT	Response	ISTD Resp	Resp Ratio	Final Conc
THC-OH	THC-OH-D3	2.105	1369	422930	0.0032	1.2134
THC-COOH	THC-COOH-D9	2.339	6360	119831	0.0531	0.3210

Samples Report Cannabinoids1_010_Negative.xlsx



Printed at: 1:40 PM on: 5/1/2018

ISP FORENSICS - Pocatello Instrument # 59740 **Cannabinoids Analysis Report**



Batch Data Path

C:\MassHunter\Data\2018\THC Quant\043018 TS SP THC Quant\QuantResults\043018 THCQ wkk

Analysis Time

5/1/2018 7:53 AM

Analyst Name ISPUser

Report Time Last Calib Update

5/1/2018 1:40 PM 5/1/2018 7:53 AM

Reporter Name ISPUser **Batch State**

Processed

Analysis Info

Acq Time

2018-04-30 14:13

Data File

Blank QC Control.d Blank QC Control

Sample Type **Dilution**

Sample 1

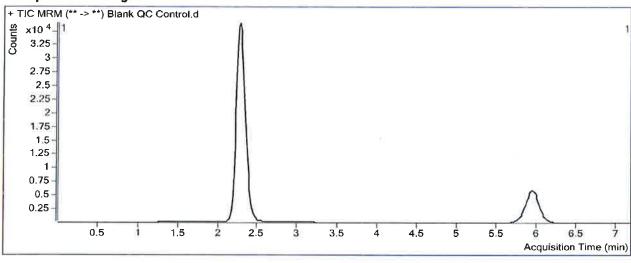
Sample Name **Acq Method**

THC Quant 051517 workingmm.m

Position Vial 2 Inj Vol -1

Sample Info Comment

Sample Chromatogram





Printed at: 1:40 PM on: 5/1/2018

ISP FORENSICS - Pocatello Instrument # 59740 Cannabinoids Analysis Report



Batch Data Path C:\MassHunter\Data\2018\THC Quant\043018 TS SP THC Quant\QuantResults\043018 THCQ wklst 2360 SP.ba

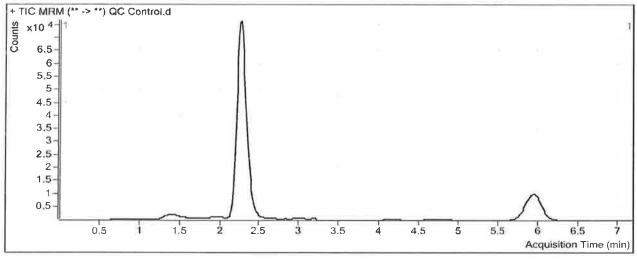
Analysis Time5/1/2018 7:53 AMAnalyst NameISPUserReport Time5/1/2018 1:40 PMReporter NameISPUserLast Calib Update5/1/2018 7:53 AMBatch StateProcessed

Analysis Info

Acq Time2018-04-30 14:25Data FileQC Control.dSample TypeSampleSample NameQC ControlDilution1Acq MethodTHC Quant 05:15:17 workingmm.mPositionP1-A6Sample Info

Inj Vol -1 Comment

Sample Chromatogram



Results						
Compound	ISTD Compound	RT	Response	ISTD Resp	Resp Ratio	Final Conc
THC-OH	THC-OH-D3	2.265	34108	453582	0.0752	7.7827
THC-COOH	THC-COOH-D9	2.352	24720	126740	0.1950	7.5227
THC	THC-D3	5.972	10627	123972	0.0857	8.1223



Batch Data Path C:\MassHunter\Data\2018\THC Quant\043018 TS SP THC Quant\QuantResults\043018 THCQ wkl!

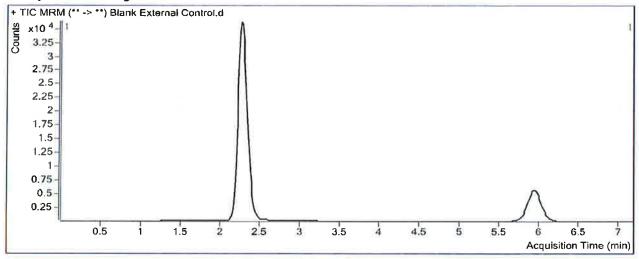
Analysis Time5/1/2018 7:53 AMAnalyst NameISPUserReport Time5/1/2018 1:40 PMReporter NameISPUserLast Calib Update5/1/2018 7:53 AMBatch StateProcessed

Analysis Info

Acq Time2018-04-30 15:00Data FileBlank External Control.dSample TypeSampleSample NameBlank External ControlDilution1Acq MethodTHC Quant 051517 worklngmm.m

Position Vial 2 Sample Info
Inj Vol -1 Comment

Sample Chromatogram





S

Batch Data Path C:\MassHunter\Data\2018\THC Quant\043018 TS SP THC Quant\QuantResults\043018 THCQ wklst 2360 SP.ba

Analysis Time5/1/2018 7:53 AMAnalyst NameISPUserReport Time5/1/2018 1:40 PMReporter NameISPUserLast Calib Update5/1/2018 7:53 AMBatch StateProcessed

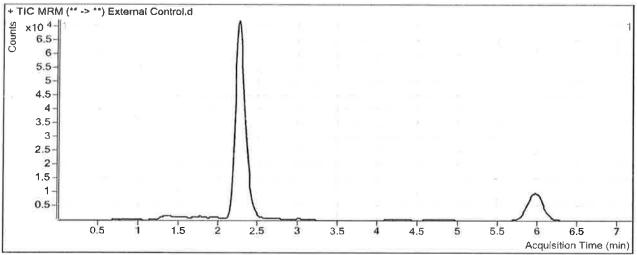
Analysis Info

Acq Time2018-04-30 15:12Data FileExternal Control.dSample TypeSampleSample NameExternal ControlDilution1Acq MethodTHC Quant 051517 workingmm.mPositionP1-G5Sample Info

PositionP1-G5Sample InfoInj Vol-1CommentHernosta

Hemostat 361331-2 + WS 020718

Sample Chromatogram



Results						
Compound I	STD Compound	RT	Response	ISTD Resp	Resp Ratio	Final Conc
THC-OH T	THC-OH-D3	2.265	30971	433464	0.0715	7.4406
THC-COOH T	THC-COOH-D9	2.365	25794	116987	0.2205	8.8131
THC T	THC-D3	5.999	11704	121854	0.0960	9.0234

Samples Report Cannabinoids1_012_External Control.xisx

15P FORENSICS Calibration Curve Report



Batch Data Path

C:\MassHunter\Data\2018\THC Quant\043018 TS SP THC Quant\QuantResults\043018 THCQ

wklst 2360 SP.batch.bin

Last Calib Update

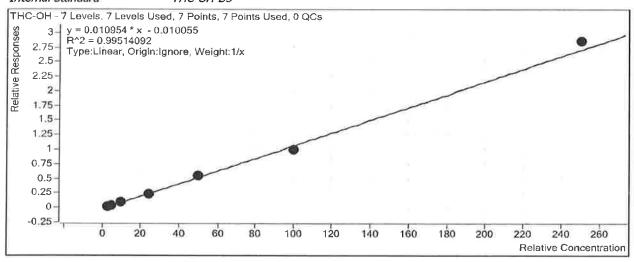
5/1/2018 7:53 AM

Analyst Name

ISP TOX

Target Compound
Internal Standard

THC-OH THC-OH-D3



Sample	Level	Enabled	Exp Conc	Final Conc	Accuracy
Cal 1	1	☑	3	3.5	117.1
Cai 2	2	✓	5	5.4	107.6
Cal 3	3	✓	10	9.2	92.2
Cal 4	4	☑	25	21.6	86.4
Cal 5	5		50	50.2	100.4
Cal 6	6	☑	100	91.8	91.8
Cal 7	7	✓	250	261.3	104.5

ictdoout view

Lar Forensics Calibration Curve Report



Batch Data Path

C:\MassHunter\Data\2018\THC Quant\043018 TS SP THC Quant\QuantResults\043018 THCQ

wklst 2360 SP.batch.bin

Last Calib Update

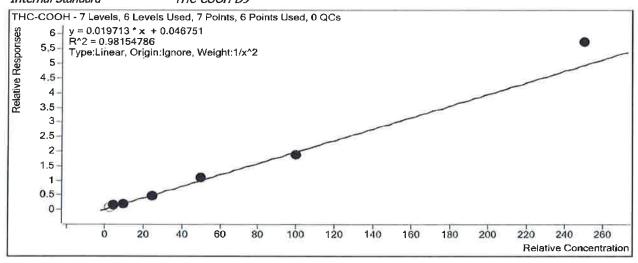
5/1/2018 7:53 AM

Analyst Name

ISP TOX

Target Compound
Internal Standard

THC-COOH THC-COOH-D9



Sample	Level	Enabled	Exp Conc	Final Conc	Accuracy
Cal 1	1		3	3.0	99.1
Cal 2	2	\square	5	5.3	106.8
Cal 3	3	\blacksquare	10	9.0	90.2
Cal 4	4	☑	25	21.8	87.0
Cal 5	5		50	53.3	106.7
Cal 6	6	Ø	100	94.0	94.0
Cal 7	7	$\overline{\checkmark}$	250	288.1	115.2

Lar rorensics Calibration Curve Report



Batch Data Path

C:\MassHunter\Data\2018\THC Quant\043018 TS SP THC Quant\QuantResults\043018 THCQ

wklst 2360 SP.batch.bin

Last Calib Update

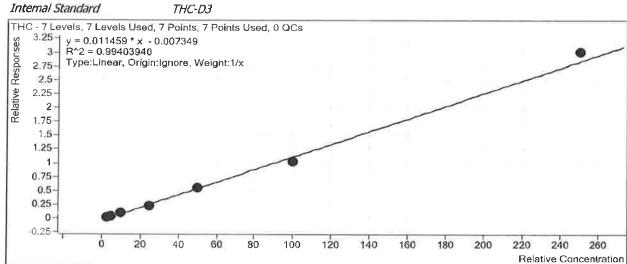
5/1/2018 7:53 AM

Analyst Name

ISP TOX

Target Compound

THC THC-D3



Sample	Level	Enabled	Exp Conc	Final Conc	Accuracy
Cal 1	1	\square	3	3.5	117.1
Cal 2	2		5	5.3	106.7
Cal 3	3	\square	10	9.5	95.1
Cal 4	4		25	21.3	85.2
Cal 5	5	Ø	50	50.2	100.5
Cal 6	6	Ø	100	90.4	90.4
Cal 7	7	Ø	250	262.7	105.1

letelnourf vilor

D--- 3 -6 3





Batch Data Path C:\MassHunter\Data\2018\THC Quant\043018 TS SP THC Quant\QuantResults\043018 THCQ wklst 2360 SP.ba

 Analysis Time
 5/1/2018 7:53 AM

 Report Time
 5/1/2018 1:39 PM

 Last Calib Update
 5/1/2018 7:53 AM

Analyst Name ISPUser
Reporter Name ISPUser
Batch State Processed

Analysis Info

 Acq Time
 2018-04-30 12:50

 Sample Type
 Calibration

 Dilution
 1

 Position
 P1-H6

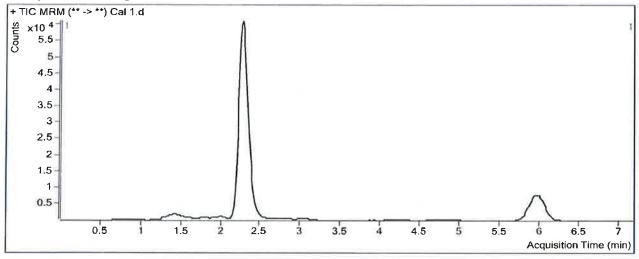
 Inj Vol
 -1

Data FileCal 1.dSample NameCal 1Acq MethodTHC Qu

Sample Info

THC Quant 051517 workingmm.m

Sample Chromatogram



ISTD Compound	RT	Response	ISTD Resp	Resp Ratio	Final Conc
THC-OH-D3	2.279	10769	379022	0.0284	3.5116
THC-COOH-D9	2,365	11601	110090	0.1054	2.9737
THC-D3	5.985	3445	104709	0.0329	3.5123
	THC-OH-D3 THC-COOH-D9	THC-OH-D3 2.279 THC-COOH-D9 2.365	THC-OH-D3 2.279 10769 THC-COOH-D9 2.365 11601	THC-OH-D3 2.279 10769 379022 THC-COOH-D9 2.365 11601 110090	THC-OH-D3 2.279 10769 379022 0.0284 THC-COOH-D9 2.365 11601 110090 0.1054

Samples Report Cannabinoids1_000_Cal 1.xlsx



Printed at: 1:39 PM on: 5/1/2018

ISP FORENSICS - Pocatello Instrument # 59740 **Cannabinoids Analysis Report**



Batch Data Path

C:\MassHunter\Data\2018\THC Quant\043018 TS SP THC Quant\QuantResults\043018 THCQ wklst 2360 SP.bi

Analysis Time Report Time

5/1/2018 7:53 AM 5/1/2018 1:39 PM

Analyst Name ISPUser Reporter Name ISPUser **Batch State**

Last Calib Update

5/1/2018 7:53 AM

Processed

Analysis Info

Acq Time Sample Type **Dilution**

Position

Inj Vol

2018-04-30 13:02 Calibration

1

-1

P1-G6

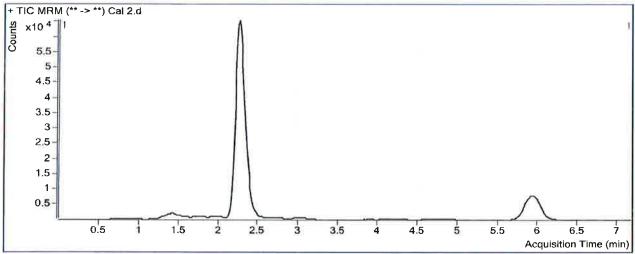
Data File Sample Name Cal 2.d Cal 2

Acq Method

Sample Info Comment

THC Quant 051517 workingmm.m

Sample Chromatogram



Results						
Compound	ISTD Compound	RT	Response	ISTD Resp	Resp Ratio	Final Conc
THC-OH	THC-OH-D3	2.265	19145	391605	0.0489	5.3810
THC-COOH	THC-COOH-D9	2.365	16998	111811	0.1520	5.3403
THC	THC-D3	5.985	5584	103864	0.0538	5.3332





Batch Data Path C:\MassHunter\Data\2018\THC Quant\043018 TS SP THC Quant\QuantResults\043018 THCQ wklst 2360 SP.bi **ISPUser**

Analysis Time 5/1/2018 7:53 AM Analyst Name **Report Time** 5/1/2018 1:39 PM Last Calib Update 5/1/2018 7:53 AM

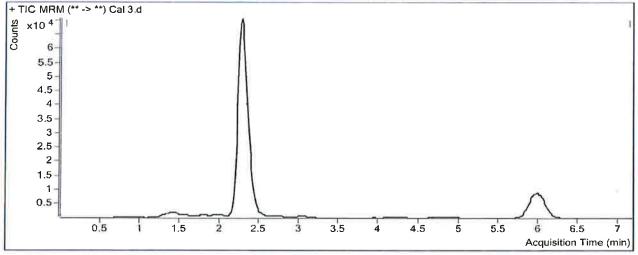
Reporter Name ISPUser **Batch State** Processed

Analysis Info

Acq Time 2018-04-30 13:13 **Data File** Cal 3.d Calibration Sample Type Sample Name Cal 3 Dilution **Acq Method** THC Quant 051517 workingmm.m 1

Sample Info **Position** P1-F6 Inj Vol -1 Comment

Sample Chromatogram



Results						
Compound	ISTD Compound	RT	Response	ISTD Resp	Resp Ratio	Final Conc
THC-OH	THC-OH-D3	2.279	<i>37</i> 533	412866	0.0909	9.2169
THC-COOH	THC-COOH-D9	2,379	26526	118101	0.2246	9.0223
THC	THC-D3	6.039	11008	108365	0.1016	9.5068

Printed at: 1:39 PM on: 5/1/2018 Samples Report Cannabinoids1_002_Cal 3.xlsx





Batch Data Path C:\MassHunter\Data\2018\THC Quant\043018 TS SP THC Quant\QuantResults\043018 THCQ wklst 2360 SP.ba

 Analysis Time
 5/1/2018 7:53 AM
 Ana

 Report Time
 5/1/2018 1:39 PM
 Rep

 Last Calib Update
 5/1/2018 7:53 AM
 Bate

Analyst Name ISPUser Reporter Name ISPUser Batch State Processed

Analysis Info

 Acq Time
 2018-04-30 13:25

 Sample Type
 Calibration

 Dilution
 1

 Position
 P1-E6

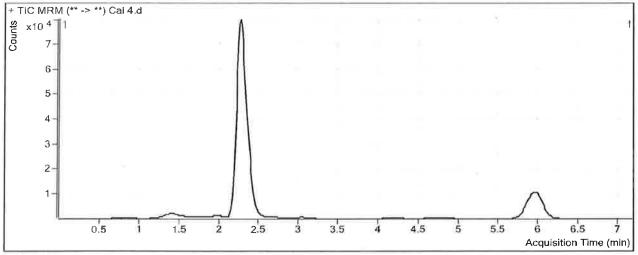
 Inj Vol
 -1

Data FileCal 4.dSample NameCal 4Acq MethodTHC Qu

Sample Info

THC Quant 051517 workingmm.m

Sample Chromatogram



Results						
Compound	ISTD Compound	RT	Response	ISTD Resp	Resp Ratio	Final Conc
THC-OH	THC-OH-D3	2.265	93876	414162	0.2267	21.6101
THC-COOH	THC-COOH-D9	2.365	54801	115198	0.4757	21.7602
THC	THC-D3	5.985	26125	110357	0.2367	21.3012







Batch Data Path

Last Calib Update

C:\MassHunter\Data\2018\THC Quant\043018 TS SP THC Quant\QuantResults\043018 THCQ wklst 2360 SP.bi

Analysis Time Report Time 5/1/2018 7:53 AM 5/1/2018 1:39 PM 5/1/2018 7:53 AM Analyst Name ISPUser Reporter Name ISPUser Batch State Processed

Analysis Info

Acq Time
Sample Type
Dilution

Position

D ---- lk-

Inj Vol

2018-04-30 13:37 Calibration 1 P1-D6

-1

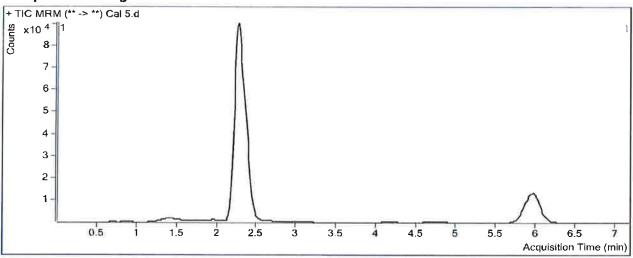
Data File Sample Name

Cal 5.d Cal 5

Acq Method
Sample Info
Comment

THC Quant 051517 workingmm.m

Sample Chromatogram



Kesuits						
Compound	ISTD Compound	RT	Response	ISTD Resp	Resp Ratio	Final Conc
THC-OH	THC-OH-D3	2.265	199327	369143	0.5400	50.2119
THC-COOH	THC-COOH-D9	2.365	113275	103129	1.0984	53.3473
THC	THC-D3	5.972	54726	96286	0.5684	50.2436

Samples Report Cannabinoids1_004_Cal 5.xlsx



Printed at: 1:40 PM on: 5/1/2018



Batch Data Path C:\MassHunter\Data\2018\THC Quant\043018 TS SP THC Quant\Quant\Results\043018 THCQ wklst 2360 SP.ba

 Analysis Time
 5/1/2018 7:53 AM

 Report Time
 5/1/2018 1:40 PM

 Last Calib Update
 5/1/2018 7:53 AM

Analyst NameISPUserReporter NameISPUserBatch StateProcessed

Analysis Info

 Acq Time
 2018-04-30 13:49

 Sample Type
 Calibration

 Dilution
 1

 Position
 P1-C6

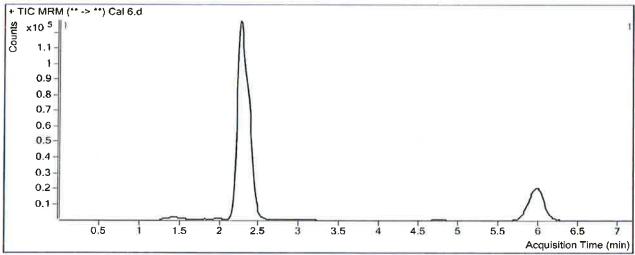
 Inj Vol
 -1

Data FileCal 6.dSample NameCal 6Acq MethodTHC Qu

Sample Info

THC Quant 051517 workingmm.m

Sample Chromatogram



Results						
Compound	ISTD Compound	RT	Response	ISTD Resp	Resp Ratio	Final Conc
THC-OH	THC-OH-D3	2.265	400856	402765	0,9953	91.7749
THC-COOH	THC-COOH-D9	2,365	210163	110642	1.8995	93.9854
THC	THC-D3	5.985	111651	108521	1.0288	90,4290





Batch Data Path C:\MassHunter\Data\2018\THC Quant\043018 TS SP THC Quant\QuantResults\043018 THCQ wklst 2360 SP.bi

Analysis Time 5/1/2018 7:53 AM Analyst Name **ISPUser Report Time** Reporter Name ISPUser 5/1/2018 1:40 PM **Batch State** Last Calib Update 5/1/2018 7:53 AM Processed

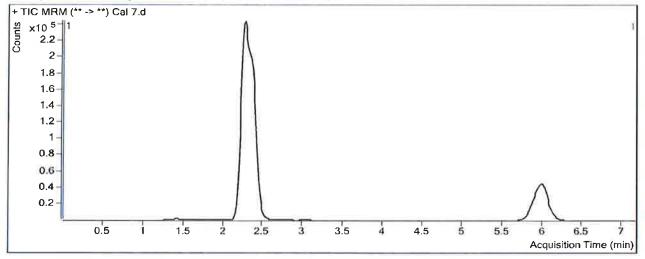
Analysis Info

Acq Time 2018-04-30 14:01 **Data File** Cal 7.d Sample Type Calibration Sample Name Cal 7 **Dilution Acq Method** THC Quant 051517 workingmm.m

Position P1-B6 Sample Info

Inj Vol -1 Comment

Sample Chromatogram



Results						
Compound	ISTD Compound	RT	Response	ISTD Resp	Resp Ratio	Final Conc
THC-OH	THC-OH-D3	2.265	1132135	396935	2.8522	261.2934
THC-COOH	THC-COOH-D9	2.365	595916	104062	5.7265	288.1234
THC	THC-D3	5.985	313173	104303	3.0025	262.6739

Printed at: 1:40 PM on: 5/1/2018 Samples Report Cannabinoids1_006_Cal 7.xlsx